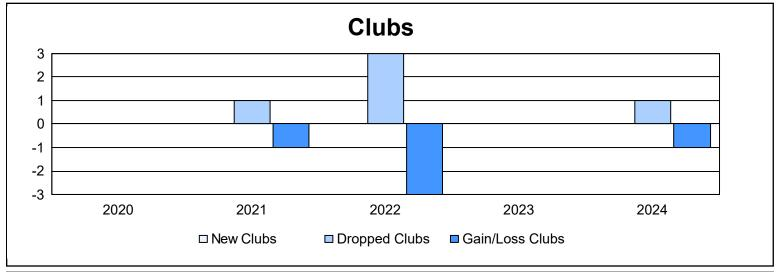
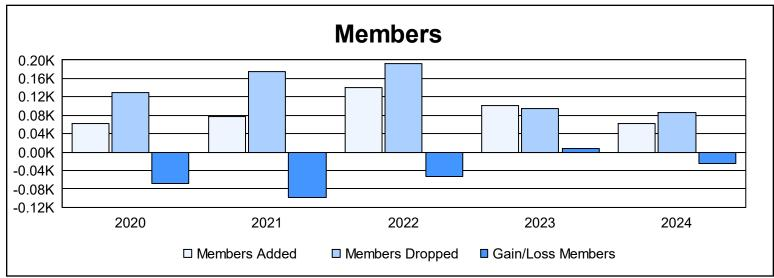
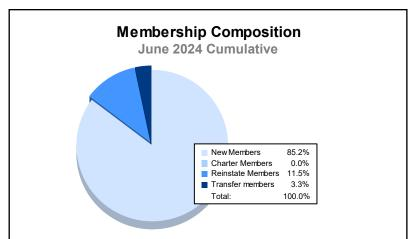
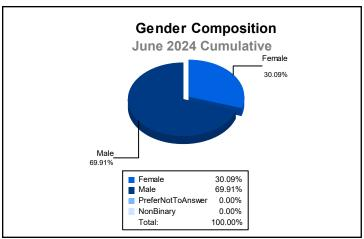
District 25 B As of June 2024 Cumulative

Year	New Clubs	Dropped Clubs	Gain/ Loss Clubs	New Members	Charter Members	Reinstate Members	Transfer Members	Total Member Added	Total Members Dropped	Gain/ Loss Members
2019-2020	0	0	0	46	0	9	6	61	130	-69
2020-2021	0	1	-1	53	0	7	17	77	176	-99
2021-2022	0	3	-3	78	1	60	2	141	193	-52
2022-2023	0	0	0	55	0	46	1	102	95	7
2023-2024	0	1	-1	52	0	7	2	61	86	-25
Average	0	1	-1	57	0	26	6	88	136	-48









MBR0065 Page 2 of 2 8/14/2024 5:22:54PM